Amplifying Hosts:

Developing community leaders to spread prevention information

Monday, January 27, 2025 Oakland, CA / MVCAC 2025

Kriztian Luna Corona, MPH, M.Ed

Education Specialist

San Gabriel Valley Mosquito and Vector Control District



EcoHealth Vector Education





Problem

- Limited time
- Limited resources





Teacher Training Program

Steps



Step 1: Identify the message & audience

Message: Source reduction & bite prevention

Audience: $K - 12 \text{ programs} \rightarrow \text{middle school}$ science teachers



Step 2: Develop the curriculum

Goals:

- Prepare teachers to be "topic experts" in their classroom
- Familiarize teachers with Operation Mosquito G.R.I.D.
- Support teachers through the implementation process

What is taught:

Vector control, mosquito basics, & best practices for facilitation

How:

PowerPoint, activities, & hands-on experiences



Step 2: Develop the curriculum



- 1. Content
- 2. Activities
- **3.** Structure (hybrid, virtual, in-person)
- 4. Length of time
- 5. Location (amenities)

Cal Poly Pomona, College of Agriculture San Gabriel Valley Mosquito & Vector Control District's "Operation Mosquito G.R.I.D." Syllabus

Course title: Teacher Training: Middle School Citizen Science Mosquito Surveillance Project

Meeting Times

Format and Length of course:

Hybrid: Day 1 of training takes place via Zoom. Day 2 is hands-on, in the lab. Participants will then implement the training materials in their own classrooms and submit evidence before November 30, 2022.

Days and Times of Onground or Synchronous Online Class Meetings (*if applicable*): (Virtual, synchronous) Wednesday, July 20, 2022, from 10am – 3pm (In-person, synchronous) Thursday, July 21, 2022, from 9am – 4pm




Water Sample Collection

Lab Analysis

Trap Preparation

Step 3: Develop Resources



I hope this message finds you all well. Our science department is partnering with our friends from the <u>San Gabriel Valley Mosquito and Vector Control District</u> to educate our students about the science behind controlling vector borne illnesses and how climate change has highlighted the need in the San Gabriel Valley for public awareness. In simple terms, the SGV vector Contro the need in the son Gabriel Valley for public awareness. In simple terms, the SGV vector Control and the set of the son Gabriel Valley for public awareness. In simple terms, the SGV vector Control for the set of the son Gabriel Valley for public awareness. In simple terms, the SGV vector Control for the son family solution of the source of t

the need in the San Gabriel Valley for public awareness. In simple terms, the SGV Vector Control District is one of the public health entities that help prevent outbreaks of diseases like West Nike, Zika, Yellow Yeever, and Malaria to name a few. The most exciting aspect of our partnership is that they partner with our students to collect samples and teach them how to analyze these samples to help map potential hot spots of mosquito breeding grounds. Our students essentially take part in the science relevant to real-life public health

Our participation in <u>Operation Mosquito GRID</u> will ensure that our students will <u>get a hands-on</u> experience doing meaningful science in care and protection of our community and public health. It really is a fantastic way to expose our students to civic participation through science.

In order for our students to get the full experience, we need your help to complete the following tasks by Monday, September 25th.

Complete the following steps:

 Sign the parent permission slip and return to your teacher by Monday, September 25ⁿ, This will be given to your child in class. Attached is a PDF just in case you need another copy.

2. Students- Complete this online survey: https://www.surveymonkey.com/r/GRIDpre2024

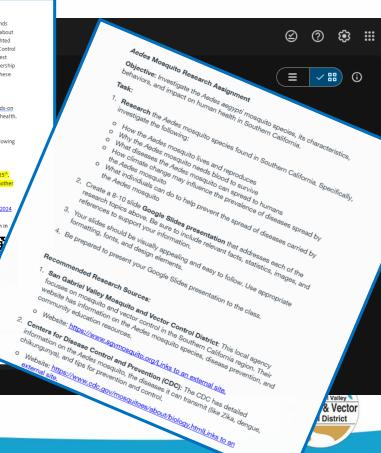
The parent permission slip and online pre-assessment must be submitted for participation in Operation Mosquito GRID prior to Monday, September 25th at 11:59pm.

For more information on the program, please scan the QR code.

If you would like some further background on why this is critically important from a global-economic-environmental-public health perspective, please view this <u>video</u>.


Please feel free to contact me if you have any questions!





Step 4: Promote the Program

- 1. Incentive: Professional Development (PD) Credit & curriculum enrichment
 - Ideas: Food, gift card, property inspection
- 2. Promotion:
 - Eblasts
 - Quarterly EcoHealth Newsletter
 - Local newspaper
 - Social media





Step 5: Conduct Training



Step 6: Support Trainees

Sent via Email

Do we toss the samples after we analyze?

Anecdotally, the majority of the kids whose parents said no, said it was a cultural reason. Not sure what to do with that.

Hello,

Some of our kids will not be here on Tuesday 10/15 due to a field trip. Could we have student post their mosquito lure pictures on Monday or Wednesday? Also, how do you want us to dispose of the lure papers or will you come collect them?



*IN our control

***OUT of our control**

Program Barriers

I have a few unmaintained microscopes. I need a few more to make this project better					
11/4/2024 10:38 AM	View respondent's answers	Add tags▼			
I did need to get Padlet approved for devices on our network but it was manageable.					
11/4/2024 10:45 AM	View respondent's answers	Add tags▼			
1. I needed permission forms in Arabic. 2. Anecdotally, some parents viewed the project as putting their kid at risk of being bitten by mosquitos. I tried to alleviate those fears, but ultimately 2 or 3 kids didn't participate as a result.					
11/4/2024 10:45 AM	View respondent's answers	Add tags▼			
Sometimes it is difficult due to not having cell reception int he classroom. I still made it work by emailing the egg pictures through my phone to the students.					
11/13/2024 04:48 PM	View respondent's answers	Add tags▼			
The sound on the how-to videos was difficult to make out sometimes.					
11/4/2024 10:45 AM	View respondent's answers	Add tags▼			

Program Improvements

If possible just one round of egg trapping.

11/15/2022 08:44 AM

View respondent's answers Add tags 🕶

One change I would like to see would be increased time frames, if possible. Another couple of weeks would benefit my students as we usually start later than traditional campuses. I would like students and parents to have more time with the sign-up process and maybe resource packet geared toward parents to help them understand the scope of the project.

11/9/2022 12:07 PM

View respondent's answers Add tags

It was hard for me to know if students really completed the surveys. It would be helpful if I were able to see a live progress of their work.

11/1/2022 10:33 AM

View respondent's answers Add tags

I do not prefer survey monkey as it could be confusing for students. Many of them think they have completed it but they did not. A google form will help them receive a copy in their inbox as proof of completion next year? This way I can also post this on my classroom Canvas page as an assignment.



11/13/2024 04:43 PM

View respondent's answers Add tags

Value Added

This was such an amazing opportunity for students to connect to the real world science! Not only did they see science happening in their own home, they also valued the connection to the community that they felt as they joined an important mission.

10/25/2023 02:59 PM

View respondent's answers Add tags 🕶

Students are vigilant now regarding mosquitos on campus. They told me that the art teacher left a fish tank outside which had rain water and it is breeding mosquitos. So we were able to empty the tank. Thanks to the G.R.I.D program!

10/20/2023 08:48 AM

View respondent's answers Add tags 🕶

GRID project is a well organized, public health Science investigation to eradicate mosquitoes. It not only aligns with NGSS, it is also highly interactive and educational for our students. I would highly recommend this program for any classroom.

11/13/2024 05:12 PM

View respondent's answers Add tags

The students and parents loved seeing what microbes are lurking in their yards. I also had an entomologist look at the padlet with water samples.

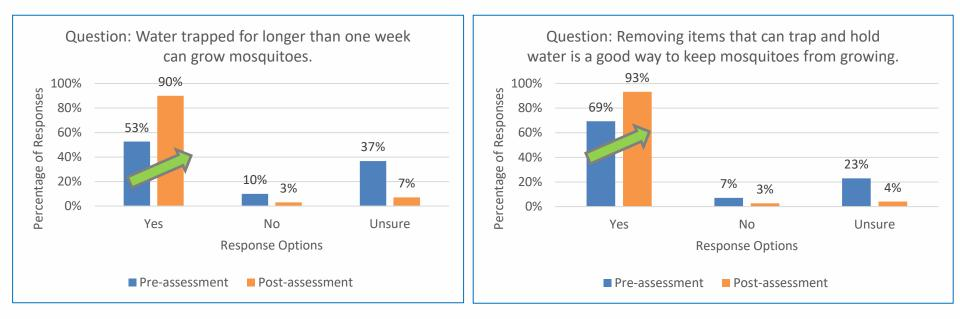
11/13/2024 04:48 PM

View respondent's answers Add tags



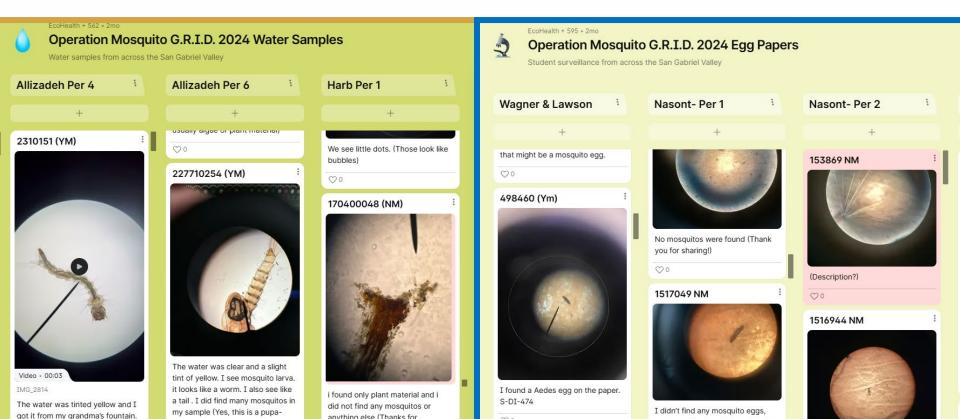
they provide my students with additional practice with microscopes

Trainee Success- Student Knowledge Gain





Trainee Success- Padlet.com Postings



Cost of Teacher Training 2024

Line item	Cost
Advertisement on Meta & Google	\$186
Lunch & Snacks	\$188.38
CEUs from Cal Poly Pomona	\$360.00
Supplies for in-person training	\$0
Teacher materials (clip on microscopes)	\$30.72
TOTAL	\$765.10

*Excludes items we had on hand:

- Folders
- Name tags
- Giveaway bags
- Lab materials
- Comms supplies

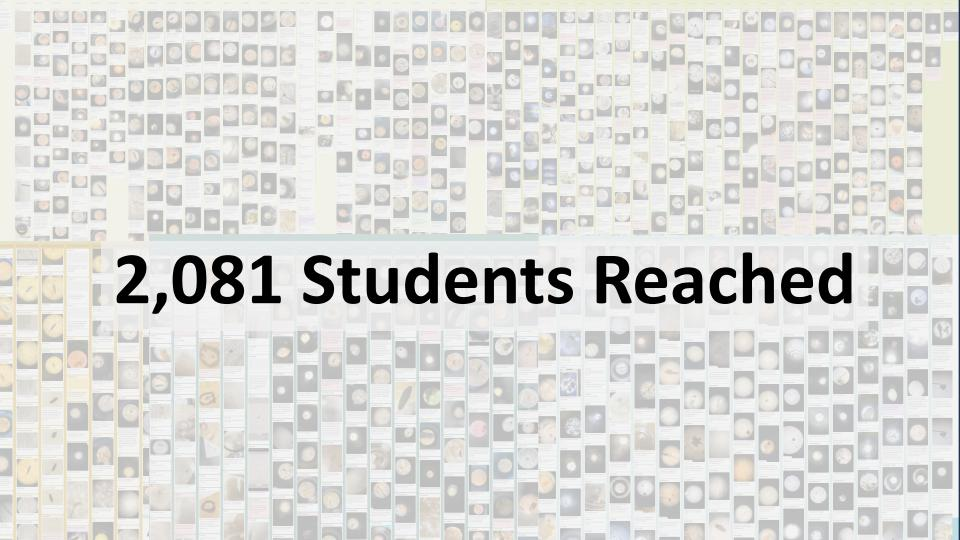


Was it worth the effort?

* Trained by a fellow teacher

Teacher	# Students (2022)	# Students (2023)	# Students (2024)
Sierra Madre	168	189	178
Lone Hill 1	132	137	131
*Lone Hill 2	153	177	165
*Lone Hill 3	0	0	35
San Jose Charter 1	67	68	69
*San Jose Charter 2	68	68	64
CIS Academy	13	0	0







Make mosquito control a shared responsibility





THANK YOU

Kriztian Luna Corona

Education Specialist

San Gabriel Valley Mosquito and Vector Control District

KLuna@SGVmosquito.org 626-814-9466





Additional Resources

Link to Teacher Training Program: vectoreducation.org/teachertraining

Link to Operation Mosquito G.R.I.D.: <u>vectoreducation.org/operation-mosquito-g-r-i-d</u>

